

ECTACO® Partner® EGP530T

ENGLISH⇔GERMAN⇔POLISH Talking Electronic Dictionary & Phrasebook

USER MANUAL

ECTACO, Inc. assumes no responsibility for any damage or loss resulting from the use of this manual.

ECTACO, Inc. assumes no responsibility for any loss or claims by third parties, which may arise through the use of this product.

ECTACO, Inc. assumes no responsibility for any damage or loss caused by deletion of data as a result of malfunction, repairs, or battery replacement. Be sure to back up all important data on other media to avoid data loss.

The contents of this manual as well as software functionality are subject to change without prior notice.

No part of this manual shall be reproduced, stored in a retrieval system, or transmitted by any means, electronic, mechanical, photocopying, recording, or otherwise, without permission from ECTACO, Inc.

Partner® is a registered trademark of ECTACO, Inc., NY, USA.

© 1990–2009 ECTACO, Inc., New York, USA.

All rights reserved.

The names of actual companies and products mentioned herein may be the trademarks of their respective owners.

FCC Statement

This device complies with Part 15 of the FCC Rules. Operation is subject to the following two conditions: (1) This device may not cause harmful interference, and (2) This device must accept any interference received, including interference that may cause undesired operation.

Warning: Changes or modifications to this unit not expressly approved by the party responsible for compliance could void the user's authority to operate the equipment.

Note: This equipment has been tested and found to comply with the limits for a Class B digital device, pursuant to Part 15 of the FCC Rules. These limits are designed to provide reasonable protection against harmful interference in a residential installation. This equipment generates, uses and can radiate radio frequency energy and, if not installed and used in accordance with the instructions, may cause harmful interference to radio communications.

However, there is no guarantee that interference will not occur in a particular installation. If this equipment does cause harmful interference to radio or television reception, which can be determined by turning the equipment off and on, the user is encouraged to try to correct the interference by one or more of the following measures:

- Reorient or relocate the receiving antenna.
- Increase the separation between the equipment and receiver.
- Connect the equipment into an outlet on a circuit different from that to which the receiver is connected.
- Consult the dealer or an experienced radio/TV technician for help.

CONTENTS

INTRODUCTION	6
General View	8
Power Supply	8
Initialization	10
Keyboard	11
Display	12
Main Menu	
DICTIONARY	14
Viewing entries	14
Vector Ultima™ Spellchecker	15
Parts of Speech, Gender Labels, Abbreviations	16
Reverse Translation	20
Pronunciation of Words and Phrases	21
PHRASEBOOK	22
POPULAR IDIOMS	23
IRREGULAR VERBS	24
GRAMMAR GUIDE	24
HANGMAN WORD GAME	
SAT 200	26
SAT 5000	26

USA INTERVIEW	27
CALCULATOR	27
CURRENCY CONVERSION	28
Setting and Checking Rates	28
Conversion	28
METRIC CONVERSION	29
WORLD TIME	29
SETUP	30
Set language	30
Set font size	30
Speech settings	30
Slang lock	31
Date format	31
Time format	31
Clock	32
Key tone	32
Set contrast	32
Set sleep time	33

INTRODUCTION

Congratulations on purchasing ECTACO® Partner® EGP530T! This product is the result of the combined efforts of Ectaco's linguists, engineers, and programmers, and represents the last generation of the highest-performance integrated linguistic systems available.

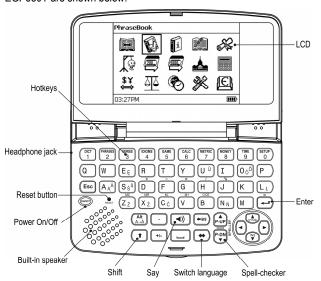
ECTACO® Partner® EGP530T features:

- ❖ English⇔German⇔Polish dictionary of 650,000 words including medical, technical, legal, business terms, as well as slang, idioms, and general expressions
- ❖ Over 21,000 useful phrases in the English ⇔ German ⇔ Polish phrasebook
- Voice function based on the TTS (Text-to-Speech) technology
- Instant reverse translation
- Look-up function
- ❖ Vector Ultima™ spell-checking system
- Phonetic transcription
- English and German irregular verbs
- Over 200 popular American and German idioms
- SAT 200 and SAT 5000 vocabularies.
- Hangman word game
- Metric and currency converters

- World time
- . English and German grammar guide
- USA Interview
- Calculator
- Slang lock
- Three font sizes
- Mini-USB port for external power supply
- Headphone jack
- As continuous efforts are being made by the manufacturer to ensure the best quality and performance of the ECTACO® Partner® products, some characteristics of the device you have purchased may slightly differ from their description in this manual.

General View

The general view and external features of ECTACO® Partner® EGP530T are shown below.



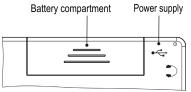
Power Supply

The device is powered by two AAA (LR03) batteries.

How to Replace the Batteries

- Ensure the power is off. Press ON/OFF to turn the device off.
- Never try to remove batteries from the device when the power is on. This can seriously damage the device. If you experience difficulty turning the device off, press the Reset button on the lefthand side of the keyboard (under the A key) and reset the system.
- Remove the battery compartment cover by sliding it away from the device.
- Remove the used batteries and replace them with new ones. Do not mix old and new batteries
- When replacing the batteries, you have one minute to place new ones in the device without risk of losing any data stored in RAM. Do not exceed the one-minute limit! Neither the manufacturer nor the dealer may be held responsible for loss of user data.
- Make sure to place the batteries according to the polarity marks (+ -) inside the compartment.
- Replace the battery compartment cover by sliding it toward the device. Make sure the cover sits in place properly.

ECTACO® Partner® EGP530T is equipped with a mini-USB port for external power supply via the shielded cable.



✓ Use of an inappropriate external power supply may cause failure of the device and may void the warranty. Always use the original accessories manufactured by ECTACO, Inc.

Initialization

The initialization routine is started:

- when ECTACO® Partner® EGP530T is turned on for the first time:
- after the system has been reset with the Reset button.
- The Reset button is located on the left-hand side of the keyboard (under the A key). It can be accessed with any thin object like a paper clip. Never use a needle or pin for this purpose since it can damage the device.

Electrostatic discharge may cause failure of the device. Please use the Reset button to restore full functionality of the device.

- If you see the Initialize system? (y/n) message, press the N key to abort initialization and customization.
- The System initialized! message indicates that system initialization has been completed and the factory defined default settings have been restored.

Keyboard

The American standard QWERTY keyboard (combined with the German and Polish layouts) allows you to enter any word just in seconds

- Enter the desired symbol from the keyboard by pressing the corresponding key.
- Unlike PC keyboards, there is no need to keep a key (such as SHIFT) down while pressing another one. It is enough to press it only once and release.

The available set of national characters is dependent on the selected keyboard layout.

Control and edit keys

ON/OFF Turn the device on or off
Reset Re-initialize system

SPELLER Launch spell-checker
(SHIFT+ P-UP

(SHIFT+ P-UF or P-DN)

(1)) Pronounce a headword or a highlighted portion of

translation

SHIFT+ Access additional symbols¹

¹ Use **←**, **→**, **♦**, **↑** to select the desired symbol and then press ENTER. Press ESC to return to the input line.

←, → Move cursor / highlight / switch *Main Menu*

♣ Highlight / scroll lines / switch Main Menu / change

values

P-UP / P-DN Page Up / Page Down

ENTER Execute

ESC Cancel / return to the previous page / switch to Main

Menu

ALT Enter additional letters (Ä, Ö, Ü, ß) – press the

corresponding key + ALT. Enter the Polish letters \mathbf{A} , $\mathbf{\acute{C}}$, \mathbf{E} , $\mathbf{\acute{L}}$, $\mathbf{\acute{N}}$, $\mathbf{\acute{O}}$, $\mathbf{\acute{S}}$, $\mathbf{\acute{Z}}$ (press the corresponding key + ALT). To enter such letters in caps, press SHIFT+

the corresponding key + ALT.

SHIFT Type in uppercase

←BS Delete character to the left of the cursor

Switch translation direction

SHIFT+⇔ Switch language pair (where available)

Other shortcut keys open sections corresponding to the marks on the keys (press SHIFT+ shortcut key; for example, SHIFT+DICT).

Display

ECTACO® Partner® EGP530T features a high-resolution screen (255x160 pixels).

The indicator line is at the bottom of the display and shows the following indicators:

SHIFT SHIFT key pressed

INS Insert mode selected

OVR Overtype mode selected

Battery life indicator

₽ Slang lock is on

The number of reverse translations performed

EN, DE, PL Language input mode
EN-PL, EN-DE, DE-PL Translation direction

♣, ► Horizontal scrolling enabledÅ, ▼ Vertical scrolling enabled

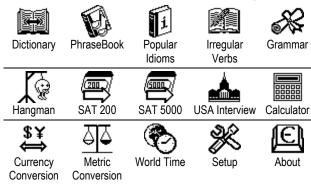
Main Menu

ECTACO® Partner® EGP530T *Main Menu* consists of 15 icons, which visually organize access to the dictionary's sections.

To display the *Main Menu*, turn the device on and/or close the current section.

- Move between icons by using ♥, ↑ or ←, →.
- To open a section, which icon is highlighted, press ENTER.

The icons shown in the Main Menu represent the following sections:



DICTIONARY

The *Dictionary* section includes English⇔German, English⇔Polish and German⇔Polish bidirectional dictionaries. Pronunciation of English words in the *Dictionary* is illustrated by means of the International Phonetic Alphabet (IPA).

- Press SHIFT+DICT to enter the Dictionary section.
- Use

 to switch the translation direction.
- To change the language pair, press SHIFT+⇔.

Viewing entries

To translate a word, enter it from the keyboard.



- When the desired word is highlighted, press ENTER to see its translation(s).
- You can listen to the pronunciation of any word or phrase in the Dictionary – just highlight it by using ←, →, ♥, ↑ and then press □).

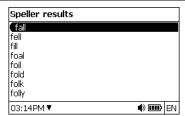
Use:

- Ψ, ↑ to scroll through the translations;
- P-UP, P-DN to switch between adjacent entries.
- Press ESC or any letter key to return to the input line and translate another word in the same dictionary.

Vector Ultima™ Spellchecker

When you are unsure of the spelling of a word, the multilingual spell-checker *Vector Ultima*™ will help you.

- Type the word as you hear it. For example, "foll" for "fall".
- Press SHIFT+SPELLER (SHIFT and either of the P-UP / P-DN keys).



- Select the desired word and then press ENTER.
- ✓ If the spell-checker is unable to suggest alternative words, the No. variants message will appear.

Parts of Speech, Gender Labels, Abbreviations

Translations of a headword are marked with part-of-speech labels:

adj. id.	przym. id.	Adj. Id.	adjectiveidiom
phr.	wyraż.	Phr.	– phrase
abbr.	skr.	Abbr.	abbreviation
interj.	wykrz.	Interj.	 interjection
pref.	przedr.	Präf.	prefix
adv.	przysł.	Adv.	adverb
noun	rzecz.	Subst.	– noun
prep.	przyim.	Präp.	preposition
art.	przedim.	Art.	article
npr	naz. wł.	Eigenname	 proper noun
pron.	zaim.	Pron.	pronoun
aux.	posiłk.	Hilfs.	auxiliary

ECTACO®	Partner®	EGP530T
---------	----------	---------

User Manual

num.	licz.	Num.	numeral
suff.	przyr.	Suff.	suffix
conj.	spój.	Konj.	conjunction
part.	part.	Part.	particle
verb	czas.	Verb	– verb

Nouns can be marked with gender and number labels:

F – feminine
M – masculine
N – neuter
PL – plural

MF – common gender
MN – masculine or neuter
FN – feminine or neuter

Certain words and expressions in the dictionary are marked with abbreviations to indicate the use of such entries.

English abbreviations:

Brit. – British med. – medicine
colloq. – colloquial mil. sl. – military slang
comp. – computers obs. – obsolete
dial. – dialect poet. – poetic
Fr. – French Scot. – Scottish
hist. – history sl. – slang

Polish abbreviations:

akust - acoustics am. - american anat. - anatomy arch. - architecture astr. - astronomy auto - motor transport bibl. - biblical bil - billiards biol. - biology bot. - botany bud. - building chem. - chemistry chir. - surgery dial. - dialect druk. - printing dypl. - diplomacy dziec. - nursery ekon. - economics elektr. - electronics farm. - pharmacy film. - cinema filoz. - philosophy fin. - finance fiz. - physics fizi. – physiology fonet. - phonetics

litur. - liturgical log. - logic lotn. - aviation mal. - painting mar. - nautical mat. - mathematics mech - mechanics med - medicine metal. - metallurgy meteor. - meteorology miner. - mineralogy mitol. - mythology muz. – music myśl. – hunting ogr. - agronomy opt. - optics paleont. - paleontology parl. - parliamentary pieszcz. – nursery plast. - art poet. - poetic pog. - pejorative polit. – political pot. - colloquial prawn. - law

prozod. – prosody

fot. - photography garb. - tanning geogr. – geography geol. - geology geom. - geometry giełd. – sock exchange gimn. - gymnastics aórn. - minina gram. - grammar aw. - informal handl. - trading herald. - heraldry hist. - historical hutn. - metallurgy irl. - Irish iron. - ironical jez. - linguistics karc. - cards kin. - cinematography kolej. - railways komp. - computers kośc – ecclesiastical kraw. - tailoring księgow. – accounting kulin. - cooking lit. - literature

przen. - in transferred use psych. - psychology rel. - religion ret. - rhetoric roln. - agriculture ros. - russian sad. - legal skr. - abbreviation sl. - slang sport. - sport szach. - chess szerm. – fencina szew. - shoemaking szkoc. – Scottish teatr. - theater techn. - technical tekst. - textile teol. - theology tk. - weaving uniw. - university wet. - veterinary wojsk. – military wulg. - vulgar zool. - zoology żart. – jocular

German abbreviations:

anat. - anatomy naut - nautical archit. - architecture phon. - phonetics bot. - botany phys. - physics chem. - chemistry poet. - poetic pol. - political comp. - computers dial - dialect psych. - psychology el - electronics rad., tv - radio, television fig. – figurative rel. - religion gram. - grammar scherzh. - jocular inf - informal schulw. - education iur. - law sl. - slang kinderspr. - nursery spiel. - game lit. - literature statist. - statistics math. - mathematics

math. – mathematics tanz. – dancing
med. – medicine techn. – technical
metal. – metallurgy umg. – commerce
militär. – military vet. – veterinary
mus. – music zool. – zoology

Reverse Translation

For your convenience, ECTACO® Partner® EGP530T provides *Instant Reverse Translation* for words and expressions in the *Dictionary* section.

 Press ←, → to select a word or expression for the reverse translation



Press ENTER to obtain its reverse translation.

You can make up to 10 reverse translations in succession (without closing windows). The current number of the reverse translations performed is shown at the bottom of the display.

Use:

- ESC to close the reverse translation windows²;
- SHIFT+DICT or any letter key to return to the input line.

Pronunciation of Words and Phrases

One of the most exciting features of the ECTACO® Partner® EGP530T is the TTS (Text-to-Speech) technology allowing you to listen to the pronunciation of English, German and Polish words and phrases.

- Make the selection by using ←, →, Ψ, ♠.
- Press □)

² The windows will be closed in reverse order.

PHRASEBOOK

The phrasebook contains over 21,000 phrases in the English, German and Polish languages. The phrases are divided into 15 conversational topics.

Basics	Bank	Repairs / Laundry
Traveling	Communication means	Sport / Leisure
Hotel	In the restaurant	Health / Drugstore
Local transport	Food / Drinks	Beauty Care
Sightseeing	Shopping	Calling for police

All topics contain a number of subtopics.

- Press SHIFT+PHRASES to enter the *Phrasebook* section.
- ✓ When in the topics list, you can change the source language by pressing ⇔.
- Select a topic. Press ENTER to see its subtopics.
- ✓ You can listen to the pronunciation of any topic or subtopic title just highlight it and then press <a>¬).
- Select a subtopic. Press ENTER to see the phrases.

When viewing phrases:

- use the P-UP / P-DN keys to scroll through the phrases;
- to listen to the pronunciation of the phrase or its translation, highlight the desired item by using ←, → and then press □);
- to change the target language, press ⇔.

 When in the topics list, press SHIFT+ ⇔ or SHIFT+ ←, → to set the desired viewing mode: Words or Phrases.

In the *Words* mode, the application shows useful words and speech patterns pertaining to the topic, if available.

In the *Phrases* mode, the application shows full sentences, some of which have changeable parts. These are underlined.

 Highlight the desired phrase by using ←, → and then press ENTER.

For example, when viewing the phrase *How frequent are* the flights? you can highlight the flights and change it to the trains.

Press ENTER to confirm your choice.

POPULAR IDIOMS

Over 200 widely used American and German idioms and their equivalents or translations are included in the *Popular Idioms* section.

- Press SHIFT+IDIOMS to enter the Popular Idioms section.
- To switch between the English and German idioms, press the
 key.
- Type the first letters of the desired idiom and scroll through the list to find it.
- Press ENTER.
- To listen to the pronunciation of the idiom or its translation(s), highlight the desired item by using ←, → and then press □).

- Use the P-UP / P-DN keys to scroll through the entries.
- To change the target language, press ⇔.

IRREGULAR VERBS

All commonly used English and German irregular verbs with their Past Simple / Präteritum and Past Participle / Partizip Präteritum forms are stored in alphabetical order in the *Irregular Verbs* section.

- Press SHIFT+VERBS to enter the Irregular Verbs section.
- To switch between English and German verbs, press the ⇔ key.
- Type the first letters of the desired verb and scroll through the list to find it.
- Press ENTER.
- To listen to the pronunciation of the verb forms or translation(s), highlight the desired item by using ←, → and then press □.
- Use the P-UP / P-DN keys to scroll through the entries.
- To change the target language, press ⇔.

GRAMMAR GUIDE

ECTACO® Partner® EGP530T contains the *English Grammar* guide in the English, German and Polish languages as well as *German Grammar* guide in the English language.

The content of the *Grammar* section depends on the selected interface language.

- If necessary, change the interface language (see page 30).
- Open the Grammar section.
- To switch between the English and German grammar guides, press the ⇔ key.

The *Grammar* section contains three-level hierarchical menus. You can reach a menu's third level by consecutively selecting topics from the menu.

HANGMAN WORD GAME

ECTACO® Partner® EGP530T features the learning game *Hangman*, which can improve your spelling skills and enhance your personal vocabulary.

- Press SHIFT+GAME to enter the Hangman section.
- Select a language for the game by pressing ⇔. To change the language pair, press SHIFT+⇔.
- Enter letters from the keyboard, trying to guess the word before the picture is complete.
- To enter additional letters, press SHIFT+ the corresponding key (if applicable).
- When playing, press ENTER to display the translation of the hidden word (which will count as one try). To hide the translation, press ESC.
- Press (1) to listen to the pronunciation of the hidden word (counts as one try).

After the game ends, the hidden word and its translation(s) will be shown.

SAT 200

This section includes two hundred English keywords with transcriptions and definitions from the SAT vocabulary. It also includes over two hundred and seventy German words with their definitions. German nouns are listed with their gender in the form of the definite article (der, die or das); Genitive singular and Nominative plural endings are also listed.

- Enter the SAT 200 section.
- To switch between the English and German vocabularies, press the ⇔ key.
- To view word's transcription and definition, just start entering the word in the input line and then select the requested entry when it appears in the list.
- Press ENTER.
- To listen to the pronunciation of any headword or definition, highlight it by using ←, → and then press ⁽¹⁾.

SAT 5000

This section includes five thousand English words with transcriptions and definitions from the SAT vocabulary.

Enter the SAT 5000 section.

All functions and keys in the $SAT\ 5000$ section work in the same way as they do in $SAT\ 200$.

USA INTERVIEW

This is the ultimate talking preparation guide to the U.S. citizenship exam.

- Enter the USA Interview section.
- To listen to the pronunciation of the chapter title, highlight it and then press □).
- Use the P-UP / P-DN keys to switch between questions in the current chapter.
- To display or hide the answer, press ENTER.

The most important questions are marked with an asterisk (*).

- No answers are available for some questions; for example, the names of current government officials.
- To listen to the pronunciation of a question or answer text, highlight it by using ←, → and then press □(1).

CALCULATOR

ECTACO® Partner® EGP530T includes a standard calculator with memory features. The screen has 14-digit display capacity.

Press SHIFT+CALC to enter the Calculator section.

When entering numbers and operations from the keyboard, there is no need to press the SHIFT key while in the *Calculator* mode. Use this application as an ordinary pocket calculator.

CURRENCY CONVERSION

The *Currency Conversion* function allows you to instantly calculate conversion values between twelve pre-installed currencies and three user-defined currencies.

Press SHIFT+MONEY to enter the Currency Conversion section.

Setting and Checking Rates

- Select the Set rate subsection to specify currency names and rates.
- Use ← and → to switch between names and rates.
- Specify an exchange rate relative to the basic currency (which rate should equal 1).
- To remove characters before the insertion point, press ←BS.
- To set a currency rate to 1.0, select it and then press C/CE.

Conversion

- Enter the Calculation subsection.
- Select a currency name and enter an amount.

While you are typing a new amount, the conversion is being performed.

METRIC CONVERSION

With ECTACO® Partner® EGP530T you may easily convert units of measure from the British-American system into the metric system commonly used in Europe and vice versa, as well as convert within each system.

- Press SHIFT+METRIC to enter the Metric Conversion section.
- Choose a subsection by pressing ♥, ♠. Press ENTER.
- Input the value.

WORLD TIME

Using the World Time section, you may view the current time in cities around the globe.

Press SHIFT+TIME to enter the World Time section.

The World Time screen shows the names of the selected city and country, the date, day of the week, and the current time for that city.

- You can quickly find the desired city by pressing the first letter of its name and scrolling through the list by using ♥, ♠.
- To select another city of the same country or switch to another country, scroll through the alphabetic list by pressing SHIFT+→ or SHIFT+←.

When you find the desired city, press ENTER to save changes.
 The next time you enter this section, the city you have chosen will be displayed first.

SFTUP

Personalize your ECTACO® Partner® EGP530T by selecting options in the *Setup* section.

Press SHIFT+SETUP to enter the Setup section.

Most of the *Setup* section options are very easy to adjust. Unless stated otherwise, enter a subsection and select the desired option with Ψ , \uparrow and \leftarrow , \rightarrow (if applicable). Then press ENTER to confirm your choice

Press ESC to return to the list of subsections.

Set language

You can switch interface language between English, German, and Polish

Set font size

ECTACO® Partner® EGP530T offers you three font sizes: Small, Medium or Large.

Speech settings

Use the *Speech settings* to adjust the *Volume*, *Speech frequency* and *Speech speed*, shaping your own pronunciation style.

- Use ENTER to move between the Volume, Speech frequency, and Speech speed controls.
- Use ←, → to adjust the levels of each option.
- Press ENTER to save changes.

Slang lock

In this subsection you can hide slang words or phrases contained in the *Dictionary*. For example, you may forbid your children to access slang. *Slang lock* is on by default. To disable the *Slang lock* function, please use this password: **showslan**.

When Slang lock is on, the T indicator is shown at the bottom of the display in the Dictionary and Hangman sections.

✓ In Hangman, the ₹ indicator is always displayed because slang words are not used in the game.

Date format

The Month-Day-Year date format can be changed to Day-Month-Year or Year-Month-Day.

When you switch the Interface language, the Date format may change.

Time format

The American 12-hour time format can be changed to the 24-hour format.

When you switch the Interface language, the Time format may change.

Clock

In this subsection you can choose the desired city and adjust the current time.

Use:

- ←, → or ENTER to move the highlight;
- Ψ, ↑ or the numeric keys to change values.
- Specify the current date and time.
- Use the "A" and "P" keys to specify AM and PM, respectively.
- Select the desired city.
- ✓ You can quickly find the desired city by pressing the first letter of its name and scrolling through the list by using Ψ, ♠.
- Press ENTER to save changes.

Key tone

This feature is designed to produce a short beep every time you press a key on the device's keyboard. The *Key tone* is turned on by default.

Set contrast

The default contrast setting can be changed in the Set contrast subsection.

Change the Contrast level by using ←, →.

Press ENTER.

Set sleep time

This feature saves battery life by shutting down the device after a specified period of inactivity: 1, 3 or 5 minutes.